



Welcome

Be Inspired

04-07

Pool BRICKS

Pool Bricks 11

Pool Mouldings 13

JointPoint® MOSAICS

Niebla 14 Lisa 18

JointPoint® SAFE STEP MOSAICS

Safe Step Mosaics 21

Niebla Safe Step 22

Safe Step Roll Edges 24

JointPoint® System 25

Classic Paper Faced MOSAICS

Plain Glass 26

Iridescent 26

Gold Fleck 27

Poolside TILES

Dorset Woolliscroft Slip Resistant Tiles 30

Dorset Woolliscroft Fittings 36

Wood-Effect 39

Savana 40

Soft Earth 41

Broadway Lime & Slate Chiara 42

Looking for MORE?

Ultimate Pool & Spa 43

Information

Bespoke Finishing 44


Safety Testing 45


Important Information 46

Essential Fixing Products 46

Indoors or outside, small or large, residential or commercial, a swimming pool can add so much. For some, a pool provides a peaceful oasis, somewhere to relax and entertain. A commercial swimming pool can be for serious fitness training, part of a school or college, a valuable community resource, or a vital element within a luxurious health spa, hotel complex or leisure centre.

Whatever type of pool your customers are looking for, here's your essential guide to tiles and mosaics, fixtures, fittings and finishes for all things pool, pool side and spas.





Pool Tiles & Mosaics

hidden depths

from versatile pool bricks to sumptuous glass mosaics, all with slip-resistant options






Pool Bricks

Simplicity and versatility for in and around the pool – perfect for community spaces.

- Gloss and slip-resistant finishes are available in three colours
- Contrasting tones are ideal for lane marking or for adding design detail
- Co-ordinating high performance mouldings available (see following page)
- Structured, unglazed option

Gloss



WHITE GLOSS CS813-2512 250 x 125 x 6mm



LIGHT BLUE GLOSS CS814-2512 250 x 125 x 6mm



COBALT BLUE GLOSS CS815-2512 250 x 125 x 6mm



Slip-resistant



WHITE SLIP RESISTANT CS813-2512-AS 245 x 120 x 6mm



LIGHT BLUE GLOSS CS814-2512-AS 250 x 125 x 6mm




COBALT BLUE GLOSS CS815-2512-AS 250 x 125 x 6mm



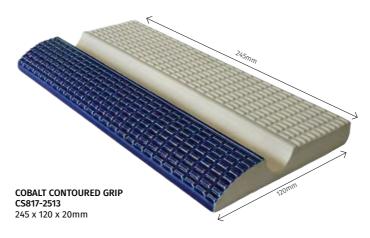
STRUCTURED UNGLAZED CS818-2512 245 x 120 x 6mm






Cobalt Pool Mouldings


Co-ordinates with the Pool Brick range (see previous page)




A deep unglazed channel and large glazed edge ensure comfortable and effective grip.



Partially glazed and rounded at the edge. Ideal for step or pool edging.





Both are suitable for use vertically as skirting pieces




14 | Pool Mosaics | NIEBLA NIEBLA | Pool Mosaics | 15

Niebla 25mm, 36mm, 50mm

Flowing colours, variations of light and tone and plenty of choice from our most popular range




Mosaics featured on these, and the following pages use JointPoint® – an innovative system of flexible silicone joints that hold the individual mosaics together in sheets. JointPoint® offers a number of advantages over traditional











mosaic sheet manufacture. Turn to page 21 for further details.


 $\ensuremath{^{\lozenge}}$ These products are available from stock. All other mosaics on this page have a two week lead time.



16 | Pool Mosaics | NIEBLA NIEBLA | Pool Mosaics | 17

Niebla 25mm, 36mm, 50mm

Blue pools are certainly beautiful, but why stop at blue?





18 | Pool Mosaics | LISA


Lisa 25mm, 36mm, 50mm
















SM-2535MOS 3635-A















20 | Pool Mosaics | LISA SAFE STEP | Slip Resistant | 21





▲ Special mix of Iris Coral and Jade Antislip

Safe Step Mosaics

Step edges, wet room and steam room floors can all be both stylish and safe with these slip resistant mosaics. A wide range of colours means they can be used to co-ordinate or contrast with other shades. Featuring a newly developed surface called 'Safe Step', these mosaics offer a softer, more foot friendly feel while maintaining good levels of slip resistance.










22 | Slip Resistant | SAFE STEP SAFE STEP | Slip Resistant | 23

slip resistant technology for optimum













2523-SAS





Barefoot Wet (TRRL55 Wet) >44

All other mosaics on this page have a two week lead time.

 $\ensuremath{^{\lozenge}}$ These products are available from stock. All other mosaics on this page have a two week lead time.

SM-2596MOS-SAS SM-5096MOS-SAS

Technical characteristics Tested to: BS7976-2 Barefoot Wet (TRRL55 Wet) >44



2514-SAS

24 | Slip Resistant | SAFE STEP


Niebla Safe Step Roll Edges

Featuring the latest innovation in slip resistant technology, these innovative corner pieces provide a seamless and safe edging for the transition from poolside to pool and for step areas

At 52mm in length, the pieces are also small enough to be used effectively to create curves. Sharp edges are completely eliminated with these corner pieces.

- Available in a useful range of colours plus a glow-in-the-dark option
- Use in contrast or co-ordinate with any of the JointPoint® mosaic ranges
- · New low-abrasion Safe Step finish
- · Slip resistant for safety
- For pool edges both straight and curved, and step edges
- Attractive finishing piece
- Easy to install at the same time as the tiling





The JointPoint® System

JointPoint® is a technologically advanced system where silicone points are used to join individual mosaics together into panels (the points are on the reverse of the panel or sheet). Designed to ensure that the sheets are laid uniformly, up to 92% of the surface is left free for the application of adhesive, which results in better adhesion and superior grip. JointPoint® is very easy to work with and install – the sheets are flexible and controllable.

WATER IMMERSION TENSILE ADHESION STRENGTH Each family type of mesh/glue backing system for mosaic tiles, recommended for water submerged conditions (not salt water), is tested in accordance with BSEN 1348:2007 Determination of Tensile Adhesive Strength for Cementitious Adhesives.

The tests are conducted by a UKAS accredited testing laboratory, number 0013. The mean value of water immersion tensile adhesion strength is determined for each family type of mesh/glue backing system after allowing for any discarded samples.

BSEN 12004-1 states that the tensile values for a C2 adhesive must be greater than or equal to 1.0 N/mm2. Each family type of mesh/glue backing system meets this requirement. For example, the JointPoint® family type of mesh/glue backing system yielded a result of 1.3 N/mm².

It must be noted that each family mesh/glue backing system for mosaics is tested using Ardex x77 C2 adhesive. All test materials, including the adhesive being tested, were conditioned as required by the test method BSEN 1348:2007. The Ardex x77 adhesive was prepared in accordance with clause 7.0 of the EN 1348 standard.

Ardex x77 C2 adhesive is the recommended product for use with all JointPoint® Designworks/Original Style swimming pool mosaic tiles installed in submerged conditions. For salt water swimming pools we recommend the use of an epoxy adhesive only.

All mosaics shown on pages 14-23	
Individual tile size	Sheet size
25 x 25 x 5mm	312 x 495mm
36 x 36 x 5mm	334 x 334mm
50 x 50 x 5mm	365 x 365mm

98% of the glass used as a raw material in the production process is recycled



JointPoint®

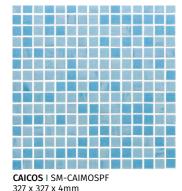


26 | Pool Mosaics | PAPER FACED PAPER FACED | Pool Mosaics | 27

Classic Paper Faced Mosaics

Plain glass 20mm

A soft blend of aquatic blues





KLONDIKE I GW-KLOMOSPF

Iridescent glass 20mm

Iridescence has a natural affinity to water, and its beauty has been captured in these mosaics use them in a pool or on shower walls and enjoy their ever-changing shimmer and shine



ST KITTS | SM-STKMOSPF




ST LUCIA I SM-STLMOSPF

Gold fleck glass


Rich, blended colours with glittering gold accents



MONTE CRISTO I GW-MOCMOSPF



MAGALIA I GW-MAGMOSPF 327 x 327 x 4mm




SEQUOIA I GW-SEQMOSPF 327 x 327 x 4mm

Poolside

life on the edge


attractive, hardwearing and slip-resistant tiles and mouldings for pool and spa surround areas



30 | Poolside | DORSET WOOLLISCROFT | Poolside | 31

Dorset Woolliscroft

High performance safety floor tiles in a choice of textured finishes and co-ordinating colours, plus a full range of fittings and finishing pieces.



Textured



TEXTURED STEEL GREY
DW-TXSGR3030 300 x 300 x 9mm
Barefoot Wet (TRRL55 Wet) = 47



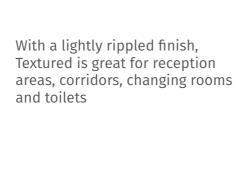
TEXTURED QUARTZ
DW-TXQUZ3030 300 x 300 x 9mm
Barefoot Wet (TRRL55 Wet) = 47



TEXTURED DARK GREY
DW-TXDGR3030 300 x 300 x 9mm
Barefoot Wet (TRRL55 Wet) = 47



▲ Textured Quartz





Pinhead 148mm



PINHEAD WHITE DW-PHWHT1515 148 x 148 x 9mm Barefoot Wet (TRRL55 Wet) = 48



PINHEAD QUARTZ DW-PHQUZ1515 148 x 148 x 9mm Barefoot Wet (TRRL55 Wet) = 48



PINHEAD STONE DW-PHSTO1515 148 x 148 x 9mm Barefoot Wet (TRRL55 Wet) = 48



PINHEAD STEEL GREY DW-PHSGR1515 148 x 148 x 9mm Barefoot Wet (TRRL55 Wet) = 48



PINHEAD DARK GREY DW-PHDGR1515 148 x 148 x 9mm Barefoot Wet (TRRL55 Wet) = 48



PINHEAD BLACK DW-PHBLK1515 148 x 148 x 9mm Barefoot Wet (TRRL55 Wet) = 48



▲ Pinhead White

With high volume displacement properties, this pimpled finish is good for slip-resistance in barefoot wet areas



PINHEAD RED DW-PHRED1515 148 x 148 x 9mm Barefoot Wet (TRRL55 Wet) = 48





32 | Poolside | DORSET WOOLLISCROFT



Luna

The softly textured structure is excellent for barefoot wet areas such as pool surrounds and showers.

Suitable for use on sloping areas and access ramps.





LUNA WHITE
DW-LUWHT1515 148 x 148 x 9mm
DW-LUWHT3030 300 x 300 x 9mm
Barefoot Wet (TRRL55 Wet) = 48




LUNA QUARTZ
DW-LUQUZ1515 148 x 148 x 9mm
DW-LUQUZ3030 300 x 300 x 9mm
Barefoot Wet (TRRL55 Wet) = 48



LUNA STEEL GREY
DW-LUSGR1515 148 x 148 x 9mm
DW-LUSGR3030 300 x 300 x 9mm
Barefoot Wet (TRRL55 Wet) = 48



LUNA DARK GREY
DW-LUDGR1515 148 x 148 x 9mm
DW-LUDGR3030 300 x 300 x 9mm
Barefoot Wet (TRRL55 Wet) = 48





34 | Poolside | DORSET WOOLLISCROFT



Tetra Steel Grey and Dark Grey 300mm with Black Pool Grip (page 37) $lap{}_{\perp}$



Tetra 148mm & 300mm

The clever polygon structured finish provides great liquid displacement and a sure grip





TETRA WHITE **DW-TEWHT1515** 148 x 148 x 9mm Barefoot Wet (TRRL55 Wet) = 42



TETRA QUARTZ **DW-TEQUZ1515** 148 x 148 x 9mm DW-TEQUZ3030 300 x 300 x 9mm Barefoot Wet (TRRL55 Wet) = 42




TETRA STEEL GREY **DW-TESGR1515** 148 x 148 x 9mm **DW-TESGR3030** 300 x 300 x 9mm Barefoot Wet (TRRL55 Wet) = 42



TETRA DARK GREY **DW-TEDGR1515** 148 x 148 x 9mm DW-TEDGR3030 300 x 300 x 9mm Barefoot Wet (TRRL55 Wet) = 42





Multidisc

The softly contoured spot finish is comfortable underfoot for shower rooms and changing areas



MULTIDISC WHITE DW-MDWHT1515 148 x 148 x 9mm Barefoot Wet (TRRL55 Wet) = 44



MULTIDISC QUARTZ DW-MDQUZ1515 148 x 148 x 9mm Barefoot Wet (TRRL55 Wet) = 44



MULTIDISC STEEL GREY **DW-MDSGR1515** 148 x 148 x 9mm Barefoot Wet (TRRL55 Wet) = 44



MULTIDISC DARK GREY **DW-MDDGR1515** 148 x 148 x 9mm Barefoot Wet (TRRL55 Wet) = 44





36 | Poolside | DORSET WOOLLISCROF DORSET WOOLLISCROFT | Poolside | 37

Dorset Woolliscroft Fittings

For an impeccable finish and optimum performance, these fittings are designed to co-ordinate perfectly with the Dorset Woolliscroft floor tile range.



▲ Coving with Internal and External Angles in Steel Grey





- Provides a fully integrated finish
- Reduces 'dirt traps' in corners and at wall and floor transitions
- Hygienic and easy to clean
- Protects walls from footwear scuffs and potential damage from cleaning equipment
- · Mount over, or flush with, wall and floor tiles

Step tread

- Grooved profile for grip
- Bullnosed edge for comfort and safety
- · Suitable for use as a pool grip



Quartz DW-SAQUZ1010 ▼ Dark Grey DW-STDGR1510 Dark Grey DW-SADGR1010 ▼ Black DW-STBLK1510 Dark Grey DW-SABLK1010

▼ Quartz DW-STQUZ1510



148 x 109 x 9mm

• Ergonomic finger-grip profile



Channels

- · Ergonomic 'foot friendly' form factor
- · Effective drainage







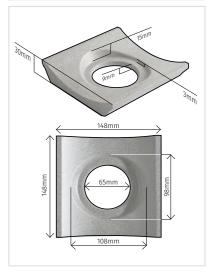


All products are fully vitrified, making them frost proof and suitable for external use

Nominal dimensions are stated, which are subject to slight variation within internationally accepted standards

Where applicable, tiles conform to

Full test results are available at







- 12mm thick for extra durability

White DW-SAWHT1010

- Provides visual warning of surface edges









Wood Effect

The beauty of natural wood with the durability and practicality of porcelain. Matt glazed tiles with floor and wall suitable options



ALAMO ASH SLIP RESISTANT CS1932-12020 1200 x 200 x 11mm Barefoot Wet (TRRL55 Wet) = 65



ALAMO ASH CS1931-12020 1200 x 200 x 11mm





ALAMO NATURAL SLIP RESISTANT CS1934-12020 1200 x 200 x 11mm Barefoot Wet (TRRL55 Wet) = 65



ALAMO NATURAL CS1933-12020 1200 x 200 x 11mm





SANDALO ENEA SLIP RESISTANT CS1936-12020 1200 x 200 x 11mm Barefoot Wet (TRRL55 Wet) = 65



SANDALO ENEA CS1935-12020 1200 x 200 x 11mm





CARVALO TEXTURED SLIP RESISTANT CS1052-12020 1169 x 190 x 11mm Barefoot Wet (TRRL55 Wet) = 45



CARVALO NATURAL CS1051-12020 1169 x 190 x 11mm



40 | Poolside | SAVANA



Savana

Includes a larger format for large spaces





GREY SLIP RESISTANT CB35-001-6030 600 x 350 x 9mm CB35-001-9045 900 x 450 x 9mm

In this range:

FLOOR

900 x 450

Soft Earth

Three subtle shades and 600 x 300mm format makes Soft Earth a versatile range



WHITE SLIP RESISTANT CB35-011-6030 600 x 300 x 9mm



IVORY SLIP RESISTANT CB35-013-6030 600 x 300 x 9mm



GREY SLIP RESISTANT CB35-016-6030 600 x 300 x 9mm





▲ Ivory (floor)

42 | Poolside | BROADWAY LIME



Slate Chiara

Glazed porcelain with a convincing natural stone appearance



SLATE CHIARA BIANCO PORCELAIN SLIP RESISTANT CS765-6060 605 x 605 x 10mm Barefoot Wet (TRRL55 Wet) = 48



Broadway Lime

A versatile large concrete-effect tile.



BROADWAY LIME STRUCTURED (SLIP RESISTANT) CS1132-6060 600 x 600 x 10mm Barefoot Wet (TRRL55 Wet) = 59



Looking for more?

This **Essentials Collection** includes all the mosaics, tiles and fixing materials you need for a huge range of different pools, poolside areas and spas.


Contact us by phone or email if you would like more information or can't find the products you are looking for.

SHOWROOM: 91 St. John Street, London EC1M 4NU tel: 0203 751 2235 HQ: Falcon Road, Exeter, EX2 7LF tel: 01392 473037 fax: 01392 473035 info@designworkstiles.com / www.designworkstiles.com

Ask us if you would like your copy of our inspirational look book Ultimate Pool & Spa



44 | Technical | BESPOKE



home ground to perfection

Skirting, bullnosing and gradino profiles can all be shaped in-house, offering you a fully integrated look

There's no need to compromise on finishing pieces such as bullnose edging, gradino profiles and skirtings, as you can choose these at the same time and from the same tiles as your pool surrounds. We engineer these pieces at our in-house facilities from our extensive stock to your specific installation requirements.

safety first

All tiling products used for flooring need to meet specific criteria.

Our products have passed the tests

There is a duty of care upon all flooring designers, manufacturers, distributors, installers, contractors and on the architects who specify flooring to ensure that flooring surfaces are fit for purpose and meet the Health and Safety Executive's guidelines for slip resistance.

Our products are tested for slip resistance and other properties using a range of methods and the results are included next to each floor product in the pages of this brochure. The pendulum test is carried out on our premises by our technical advisor, to determine the barefoot wet co-efficient of friction using a TRRL55 rubber slider.

46 | Important INFORMATION PRODUCTS | Fixing | 47

Sample Service

Samples and story boards are available on request.

Dimensions

Nominal sizes and thicknesses are shown throughout the brochure. All dimensions are subject to a tolerance of ± 2.5mm. When calculating the number of mosaic sheets you will require, please do not forget to make 5% allowance for cutting and wastage.

Colour Variations

There may be distinctive yet subtle variations in shade in many of the mosaics and tiles included in this brochure. A single sample tile should not be taken as a completely accurate indication of colour.

Adhesives and Grouts

The water in your pool must have a pH balance of between 7.2 and 8 to eliminate acid and high alkali attacking the grout, which can cause the tiles to debond. Please be aware that all grouts have different water absorption properties. We recommend that your grout should be between 0.05% and 0.1% water absorption. Some grouts can have up to 7% water absorption, which is likely to affect the adhesion and cause the tiles to debond. Always follow the manufacturers' instructions.

Caution

Coloured grouts may be used on our mosaics, however, they may alter the overall appearance of the mosaic colour. If they are used, we strongly recommend that a small area is tested before installation. Please be aware that certain grouts are not UV resistant and will fade when placed in direct sunlight. Please contact the grout manufacturer for further advice. When installing mosaics alongside thicker tiles that are not in pools, e.g. as a border, we recommend a packing material such as P.C.I Pecidur boards.

Pools and Power Showers

If using our tiles within in a pool that has water movement e.g. flumes and slides, or if using in a shower area which has a power shower, it is important to use adhesive and grout products specified for the purpose. For further advice please contact us.

NB Original Style makes no representations as to the fitness for purpose of third party adhesives and grouts.

Glass Mosaics - Maintenance and Cleaning

Please note, the use of certain acid based cleaning products may cause some mosaics to react and change in character. Do not use hydrofluoric acid pool cleaners as these will have an adverse effect on the mosaics. We recommend the use of pH neutral cleaning products on our tiles unless stated otherwise. Regular cleaning of mosaics is recommended as a build up of certain deposits (such as magnesium and calcium) can be detrimental, even causing acid etching on the surface. These are difficult or, in some cases, impossible to remove if left.

Glass Mosaics - Scratching

As with all glass products, glass mosaics can be scratched. Care should be taken in installation and that glass mosaics are not put in high-risk areas for scratching. It is important to use a fine grade or non-sanded grout to avoid scratching the surface of glass mosaics. Glass mosaics should not be used on counter tops because of the likelihood of scratching.

Glass Mosaics - Use Near Heat Sources

Original Style recommends mosaics are installed a minimum of 3cm from any direct heat source. As glass is a very good conductor of heat caution must be taken when considering installation in areas of extreme heat.

Storage

It is important to keep all Original Style tiles and also any fixing materials such as grouts and adhesives in a cool and dry area before installation.

Photography

Owing to variations in studio lighting and printing inks, the tile colours shown in this brochure may differ slightly from those of the actual tiles. Before making your choice it is always advisable to ask for samples.

Product Specific Information

Gold Fleck and Iridescent Mosaics

The surfaces of some of the gold fleck and iridescent mosaics are very slightly pitted, which is one of their inherent features. Unless they are sealed first, any pitted surface may become unavoidably filled during the grouting process, resulting in a speckled appearance. We recommend that these tiles are sealed with a removable protective sealer prior to installation.

Please test a small inconspicuous area before installation, following all manufacturers' instructions.

Slip Resistance testing methods

Pendulum Barefoot Wet (BS7976-2 TRRL 55)

This is a swinging arm test apparatus to determine the wet coefficient of friction using a rubber slider that simulates a bare foot in wet conditions.

Accepted limits for flooring using this technique are as follows:

Slip Potential	Range
High	19 and below
Moderate	20 to 39
Low	40 to 74
Very Low	75 and above

Limits of Liability

Original Style accepts no liability for the faulty installation of its tiles. In the case of any claim relating to the tiles themselves, Original Style's liability, to the extent permitted by law, is limited to either the replacement of the product or a refund of the cost of the product, and does not extend to cover any consequential loss. Tiles must be inspected prior to installation and claims cannot be considered after the tiles have been installed. Claims must be reported within seven working days from receipt of the tiles. Tile sizes may vary slightly from the stated nominal dimensions within internationally accepted standards. Please be advised that installation constitutes acceptance of the quality, colour, texture, size and shade of the tiles. Please note the use of certain acid-based cleaning products may cause some of the tiles to react and change in character. Original Style warrants that its tiles conform to their description and are fit for their purpose. Original Style makes no representations as to the fitness for purpose of third party adhesives and grouts.

Original Style makes no other express or implied warranty as to fitness or suitability of the products for particular installations. We extend no guarantees, express or implied, as to wear resistance or maintenance procedures.

To make sure of a quality installation, you'll need specific adhesives, grouts and waterproofing from the specialists. Here is a selection of products that can be used for pools and spas



